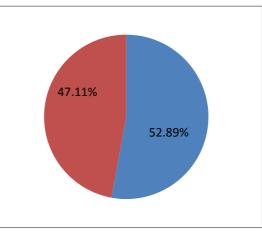
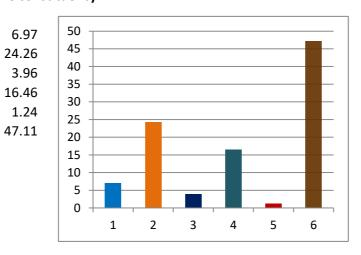
CONSTITUENCY 134 - M EAST WARD		
SHAERA SHAFAHAD KHAN (Winner)	6671	
SAGIRUNNISA A. KHAN	2663	
Winning Margin	4008	
Winning Margin as Percentage of		
Total Votes	14.58	
Winning Margin as Percentage of		
Votes Polled	27.56	

TOTAL	ELECTORS	27493	
VOTES	POLLED	14542	
<b>VOTES N</b>	OT POLLED	12951	47.
VOTING	PERCENTAGE	52.89	
NON VO	TING PERCENTAGE	47.11	



## Percentage of votes secured over total electors in the constituency

1	INC
2	SP
3	SHS
4	OTHER PARTIES
5	IND + NOTA
6	NON VOTING %



## Percentage of votes secured over total votes polled in the constituency

1 INC	13.17
2 SP	45.87
3 SHS	7.48
4 OTHER PARTIES	31.11
5 IND + NOTA	2.37

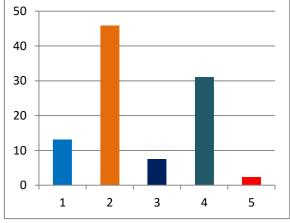
% of votes secured

Over total

(TOTAL ELECTORS

27493 <u>VOTES SECURED</u>

					electors in
<u>SL NO</u>	CANDIDATE NAME	<u>SEX</u>	PARTY	<b>GENERAL</b>	<u>constituency</u>
1	SHAERA SHAFAHAD KHAN	F	SP	6671	24.26
2	SAGIRUNNISA AKHTARALAM KHAN	F	AIMIM	2663	9.69
3	NOORJAHAN ABDULMAJID INAMDAR	F	INC	1915	6.97
4	VARSHA SANTOSH MOHITE	F	SHS	1088	3.96
5	TESINA SIRAJUDDIN ANSARI	F	NCP	829	3.02
6	REKHA NARENDRA MORE	F	BJP	412	1.50
7	FATIMABEE SHERALI SIDDIKI	F	BSP	380	1.38
8	AKHTARUNNISA ISRAR KHAN	F	IND	93	0.34
9	SALEHA SAKIR KHAN	F	IND	83	0.30
10	Noor Saba Feroz Ahmed Choudhary	F	BJP	77	0.28
11	KHUSALAIN PAPPU KHAN	F	IND	72	0.26
12	NASIMBANO ISAKALI SHAIKH	F	BJP	59	0.21
13	Kalpana Kishor Gaikwad	F	AIMIM	52	0.19
14	REHANABANOO AFZAL KHAN	F	IND	49	0.18



<u>Over total</u>	
votes polle	<u>d in</u>
<u>constituen</u>	c <u>y</u>
	45.87
	18.31
	13.17
	7.48
	5.70
	2.83
	2.61
	0.64
	0.57
	0.53
	0.50
	0.41
	0.36
	0.34

15	kavita shivprasad tripathi	F	
16	FARIDABI NOORMOHAMMED SHAIKH	F	
17	NOTA		

IUML	
BSKP	

33
19
47

0.12 0.07 0.17

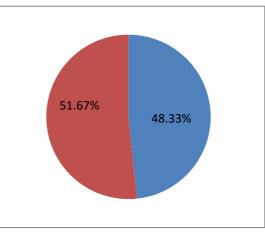
14542

0.23 0.13 0.32

# CONSTITUENCY 135 - M EAST WARD

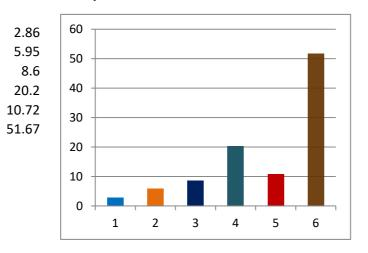
SAMIKSHA DEEPAK SAKRE(Winner) KAILASHI RAMKUMAR VERMA Winning Margin	2804 2103 701
Winning Margin as Percentage of Total Votes Winning Margin as Percentage of	2.15
Votes Polled	4.45

TOTAL	ELECTORS	32617
VOTES	POLLED	15763
VOTES NO	OT POLLED	16854
VOTING	PERCENTAGE	48.33
NON VOT	ING PERCENTAGE	51.67



## Percentage of votes secured over total electors in the constituency

1	INC
2	BJP
3	SHS
4	OTHER PARTIES
5	IND + NOTA
6	NON VOTING %



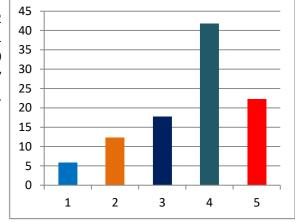
(TOTAL ELECTORS

# Percentage of votes secured over total votes polled in the constituency

2
1
9
7
1

% of votes secured

					<u>Over total</u> <u>electors in</u> <u>constituency</u>	<u>Over total</u> votes polled in constituency
<u>SL NO</u>	CANDIDATE NAME	<u>SEX</u>	PARTY	GENERAL		
1	Samiksha Deepak Sakre	F	SHS	2804	8.60	17.79
2	Kailashi Ramkumar Verma	F	IND	2103	6.45	13.34
3	RIAA YOGESH BARGE	F	BJP	1941	5.95	12.31
4	KHATIJABI BASHIRAHMED SUBRATI	F	AIMIM	1701	5.22	10.79
-		F	CD.	1262	4.10	0.64
5	SHAHEEN FAZLURREHMAN CHOUDHARY	F	SP	1362	4.18	8.64
6	Ashwini Kisan Pawar	F	RPI(A)	1315	4.03	8.34
7	Surayya Shabbir Petkar	F	IND	1033	3.17	6.55
8	NIRMALADEVI VASANT SINGH	F	INC	933	2.86	5.92
9	PALLAVI SAROJ JAISWAL	F	BSP	850	2.61	5.39
10	Rama Babasaheb Kashid	F	BJP	386	1.18	2.45
11	Shobha Vasant Khirawale	F	MNS	339	1.04	2.15
12	SUNANDA VIJAY THORAT	F	BSKP	317	0.97	2.01
13	Rupali Nilesh Patil	F	IND	234	0.72	1.48
14	ASHVINI SATISH GAIKWAD	F	BVA	160	0.49	1.02



15	ZARINABEGUM SHAULHAMEED nil	
16	Meena Narendra Baske	
17	NOTA	

F

F

NCP

IND

-	
	155
	57
	73

0.48 0.17 0.22

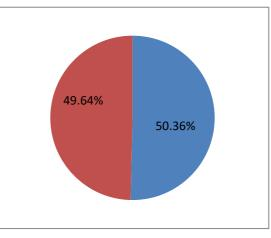
15763

0.98 0.36 0.46

#### CONSTITUENCY 136 - M EAST WARD

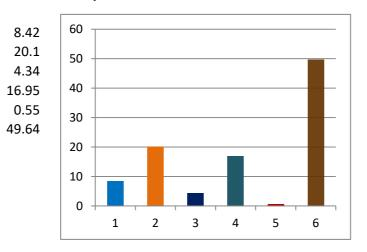
RUKHSANA NAZIM SIDDIQUI (Winner) ASMINBANO BILALAHMED KHAN Winning Margin	6364 2665 3699
Winning Margin as Percentage of Total Votes Winning Margin as Percentage of	11.68
Votes Polled	23.20

ELECTORS	31658	
POLLED	15943	
OT POLLED	15715	
PERCENTAGE	50.36	2
TING PERCENTAGE	49.64	
		POLLED15943OT POLLED15715PERCENTAGE50.36



## Percentage of votes secured over total electors in the constituency

1	INC
2	SP
3	SHS
4	OTHER PARTIES
5	IND + NOTA
6	NON VOTING %



(TOTAL ELECTORS

## Percentage of votes secured over total votes polled in the constituency

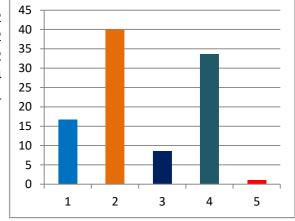
1 INC		16.72
2 SP		39.92
3 SHS		8.62
4 OTHER	PARTIES	33.64
5 IND + N	ΟΤΑ	1.1

% of votes secured

**Over total** electors in <u>constituency</u>

<u>SL NO</u>	CANDIDATE NAME	<u>SEX</u>	PARTY	GENERAL
1	RUKHSANA NAZIM SIDDIQUI	F	SP	6364
2	ASMINBANO BILALAHMED KHAN	F	INC	2665
3	NURIKHATUN SAEED KHAN	F	AIMIM	2370
	QUAMRUNNISA MOHAMMAD NAZIR	7		
4	ANSARI	F	NCP	1703
5	SHABNAM IRSHADILAHI SHAIKH	F	SHS	1374
6	ANITA ANIL KAMBLE	F	BJP	1139
7	SUNANDA SIDDHARTH USTURE	F	MNS	152
8	SHABNAM SIRAJUDDIN ANSARI	F	IND	94
9	NOTA	_		82

15943

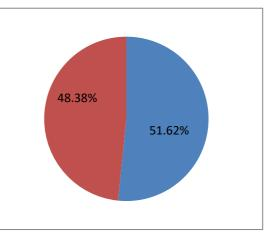


tal s in uency	<u>Over total</u> <u>votes polled in</u> <u>constituency</u>
20.10	39.92
8.42	16.72
7.49	14.87
5.38	10.68
4.34	8.62
3.60	7.14
0.48	0.95
0.30	0.59
0.26	0.51

|--|

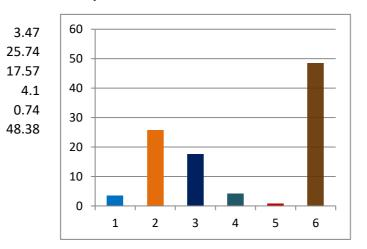
AYESHA RAFIQUE SHAIKH (Winner) SANDHYA MAHADEO AMBEKAR Winning Margin	8343 5695 2648
Winning Margin as Percentage of Total Votes	8.17
Winning Margin as Percentage of Votes Polled	15.83

TOTAL	ELECTORS	32409	
VOTES	POLLED	16728	
VOTES N	OT POLLED	15681	40.200
VOTING	PERCENTAGE	51.62	48.38%
NON VOT	TING PERCENTAGE	48.38	



## Percentage of votes secured over total electors in the constituency

1 INC	
2 SP	
3 SHS	
4 OTHER PARTIES	
5 NOTA	
6 NON VOTING %	

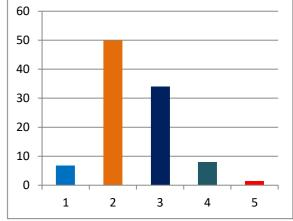


## Percentage of votes secured over total votes polled in the constituency

1 INC	6.73
2 SP	49.87
3 SHS	34.04
4 OTHER PARTIES	7.95
5 NOTA	1.41

% of votes secured

			(TOTAL	ELECTORS	32409	
					VOTES SECURED	
						Over total
						electors in
						<u>constituency</u>
<u>SL NO</u>	CANDIDATE NAME	<u>SEX</u>	PARTY	GENERA	<u>\L</u>	
1	Ayesha Rafique Shaikh	F	SP	83	343	25.74
2	SANDHYA MAHADEO AMBEKAR	F	SHS	56	595	17.57
3	BISMILLA ZAKIR MURSAL	F	INC	11	125	3.47
4	JAYMALA KAILASH SARGAR	F	BJP	6	584	2.11
5	FARIDA SHOUKAT MOMIN	F	NCP	6	545	1.99
6	NOTA			2	36	0.73



# Over total votes polled in <u>constituency</u>

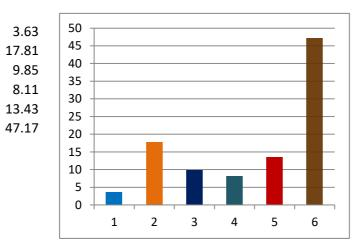
49.87
34.04
6.73
4.09
3.86
1.41

CONSTITUENCY 138 - M EAST WARD	2017 BMC ELECTION
AYESHABANO A. KHAN (Winner)	6110
REHANA MOHDIQBAL SHAIKH	4467
Winning Margin	1643
Winning Margin as Percentage of	
Total Votes	4.79
Winning Margin as Percentage of	
Votes Polled	9.07

TOTAL ELECTORS	34306	
VOTES POLLED	18123	
VOTES NOT POLLED	16183	47.17%
VOTING PERCENTAGE	52.83	
NON VOTING PERCENTAGE	47.17	

## Percentage of votes secured over total electors in the constituency

1	INC
2	SP
3	SHS
4	OTHER PARTIES
5	IND + NOTA
6	NON VOTING %



(TOTAL ELECTORS

## Percentage of votes secured over total votes polled in the constituency

1 INC	6.87
2 SP	33.71
3 SHS	18.64
4 OTHER PARTIES	15.34
5 IND + NOTA	25.44

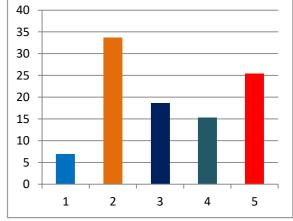
% of votes secured

					Over total
					electors in
<u>SL NO</u>	CANDIDATE NAME	<u>SEX</u>	PARTY	GENERAL	<u>constituency</u>
1	AYESHABANO AINMOHAMMED KHAN	F	SP	6110	17.81
2	REHANA MOHDIQBAL SHAIKH	F	IND	4467	13.02
3	SUNANDA ANAND SHINDE	F	SHS	3378	9.85
4	PARVEEN NASEEMAHMED KHAN	F	NCP	1395	4.07
5	SHABNAM MATINAHMED KHAN	F	INC	1245	3.63
6	Shamim bano Mohammed Tarique Khan	F	BJP	681	1.99
7	SHABANABANO SUBHAN ANSARI	F	AIMIM	488	1.42
	NAUREENFATIMA MOHAMMADRAZA				
8	SHAIKH	F	BSKP	109	0.32
9	SHIRIN SAMIULLAH ANSARI	F	IUML	74	0.22
10	ZAINABBEE ABRAR KHAN	F	SP	32	0.09
11	RAZIYASULTANA IMRAN KHAN	F	IND	12	0.03
12	NOTA			132	0.38

34306 VOTES SECURED



52.83%

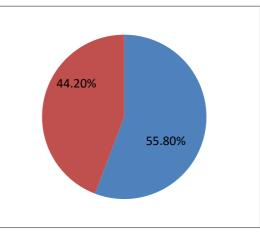


<u>Over total</u>				
<u>votes polled in</u>				
<u>constituency</u>				
	33.71			
	24.65			
	18.64			
	7.70			
	6.87			
	3.76			
	2.69			
	0.60			
	0.41			
	0.18			
	0.07			
	0.73			

CONSTITUENCY 139 - M EAST WARD	
AKHTER A. QURESHI (Winner)	4782
ARUN V. KAMBLE	3913
Winning Margin	869
Winning Margin as Percentage of	
Total Votes	2.37
Winning Margin as Percentage of	
Votes Polled	4.25

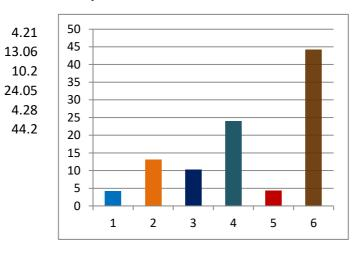
TOTAL	ELECTORS	36610	
VOTES	POLLED	20427	
VOTES N	OT POLLED	16183	44.
VOTING	PERCENTAGE	55.80	
NON VOT	TING PERCENTAGE	44.20	

36610



## Percentage of votes secured over total electors in the constituency

1	INC
2	SP
3	SHS
4	OTHER PARTIES
5	IND + NOTA
6	NON VOTING %



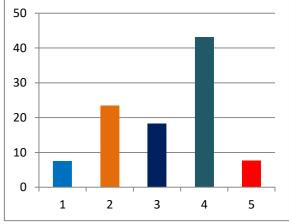
(TOTAL ELECTORS

## Percentage of votes secured over total votes polled in the constituency

1 INC	7.55
2 SP	23.41
3 SHS	18.27
4 OTHER PARTIES	43.11
5 IND + NOTA	7.66

% of votes secured

				VOTES SEC	CURED
					<u>Over total</u> <u>electors in</u> <u>constituency</u>
<u>SL NO</u>	CANDIDATE NAME	<u>SEX</u>	PARTY	GENERAL	
1	AKHTER ABDULRAJJAK QURESHI	М	SP	4782	13.06
2	Arun Vishwanath Kamble	М	BBM	3913	10.69
3	SURESH KRISHNARAO PATIL	М	SHS	3733	10.20
4	Shareef ibrahim Shaikh	М	AIMIM	2077	5.67
5	VELUSWAMY SUBHEEYA NAIDU	М	INC	1542	4.21
6	RAJENDRA WAMAN WAGHMARE	М	NCP	686	1.87
7	SATISH VISHWAMBHAR VAIDYA	М	MNS	609	1.66
8	RAMESH SURESH KAMBLE	М	BSP	534	1.46
9	CHANDRAKANT DADU NYAYNIRGUNE	М	RPI(A)	441	1.20
10	Prakash Supadu Bankar	М	IND	372	1.02
	MOHAMMEDIRFAN KARIMAHMED				
11	SHAIKH	М	IND	292	0.80
12	MEENA BHAUSAHEB SALVE	F	IND	285	0.78
13	Ratan Piraji Nirbhavane	М	BRSP	249	0.68
14	Pravin Ambadas Dabhade	М	IND	177	0.48



## **Over total** votes polled in <u>constituency</u>

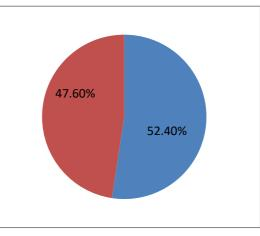
2	3.	4	1
1	9.	1	5
1	8.	2	7
1	0.	1	6
	7.	5	5
	3.	3	6
	2.	9	8
	2.	6	1
	2.	1	6
	1.	8	2
			2
	1.	4	3
	1.	3	9
	1.	2	2
	0.	8	7

15	ERPHANGULAM ASGAR MIRZA	м	BSKP	171	0.47
16	GANGARAM DULBA KAMBLE	М	IND	107	0.29
17	PRAVIN JANARDHAN AWARE	М	IND	64	0.17
18	MUKHTARHUSSAIN HAKIM RIZVI	М	INC	50	0.14
19	Ananda Vitthal Nirmale	М	RPK	48	0.13
	SHAKEELAHMED FAKIRMOHAMMED				
20	SHAIKH	М	IND	36	0.10
21	NIRAJ NATHURAM UBHARE	М	RSP	21	0.06
22	MOHAMMADALI MUMTAJALI SAYYED	М	IUML	8	0.02
23	NOTA			230	0.63

0.84
0.52
0.31
0.24
0.23
0.25
0.25
0.23
0.20
0.18

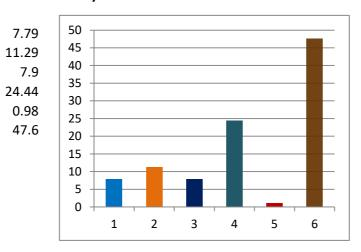
CONSTITUENCY 140 - M EAST WARD		
NADIYA MOHSIN SHAIKH (Winner)	4673	
SUREKHA SHANKAR DHAYGUDE	3848	
Winning Margin	825	
Winning Margin as Percentage of		
Total Votes	1.99	
Winning Margin as Percentage of		
Votes Polled	3.81	

TOTAL	ELECTORS	41379	
VOTES	POLLED	21681	
<b>VOTES N</b>	OT POLLED	19698	47.6
VOTING	PERCENTAGE	52.40	47.0
NON VO	TING PERCENTAGE	47.60	



## Percentage of votes secured over total electors in the constituency

1	INC
2	NCP
3	SHS
4	OTHER PARTIES
5	NOTA
6	NON VOTING %



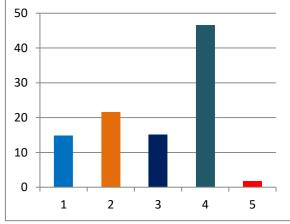
## Percentage of votes secured over total votes polled in the constituency

1 INC	14.87
2 NCP	21.55
3 SHS	15.08
4 OTHER PARTIES	46.64
5 NOTA	1.86

% of votes secured

			(TOTAL	ELECTORS	41379	
					VOTES SECURED	
						Over total
						electors in
						<u>constituency</u>
<u>SL NO</u>	CANDIDATE NAME	<u>SEX</u>	PARTY	GENERAL	_	
1	Nadiya Mohsin Shaikh	F	NCP	4673	3	11.29
2	Surekha Shankar Dhaygude	F	BBM	3848	3	9.30
3	AYESHA ANIS SHAIKH	F	SP	3277	1	7.92
4	RANJANA SHAHAJI NARAVADE	F	SHS	3269	ð	7.90
5	VAISHALI SHASHIKANT PATIL	F	INC	3223	3	7.79
6	MADHAVI ASHOK PATIL	F	RSP	1472	2	3.56
7	BHARATI SANJAY KHARE	F	MNS	1055	5	2.55
8	RESHMA RAMESH NEVREKAR	F	BSKP	459	ð	1.11
9	NOTA			405	;	0.98
				•	•	

21681

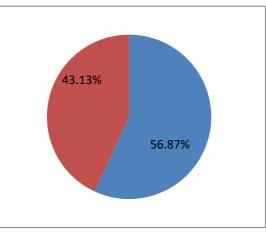


## **Over total** votes polled in <u>constituency</u>

21.55
17.75
15.11
15.08
14.87
6.79
4.87
2.12
1.87

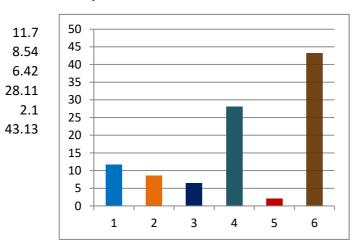
CONSTITUENCY 141 - M EAST WARD		
VITTHAL GOVIND LOKARE (Winner)	3642	
DINESH H. PANCHAL	2658	
Winning Margin	984	
Winning Margin as Percentage of Total Votes Winning Margin as Percentage of Votes Polled	3.16 5.56	
	5.56	

TOTAL	ELECTORS	31136	
VOTES	POLLED	17706	
VOTES NO	OT POLLED	13430	43.13%
VOTING	PERCENTAGE	56.87	
NON VOT	ING PERCENTAGE	43.13	



## Percentage of votes secured over total electors in the constituency

1 INC
2 BJP
3 SHS
4 OTHER PARTIES
5 IND + NOTA
6 NON VOTING %



(TOTAL ELECTORS

31136 VOTES SECURED

## Percentage of votes secured over total votes polled in the constituency

1 INC	20.57	
2 BJP	15.01	
3 SHS	11.28	
4 OTHER PARTIES	49.42	
5 IND + NOTA	3.72	

% of votes secured

11.70

8.54

7.51

7.22

6.86

6.42

3.58 1.25

0.99

0.34

0.31 0.27

0.22

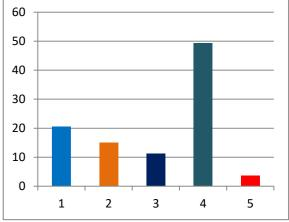
0.22

0.22

Over total

<u>electors in</u> <u>constituency</u>

<u>SL NO</u>	CANDIDATE NAME	<u>SEX</u>	PARTY	<b>GENERAL</b>
1	Vitthal Govind Lokare	М	INC	3642
2	Dinesh Harishchandra Panchal	М	BJP	2658
3	Nadim MohdRafi Durrani	М	SP	2337
4	Vijay Suresh Raorane	М	MNS	2249
5	Sajid Abdul Hakim Khan	М	NCP	2135
6	HEMANT RAMCHANDRA SALVI	М	SHS	1998
7	Shatabdi Siddharth Kamble	М	BBM	1114
8	abdulkadeer usmangani sayyed	М	AIMIM	388
9	JAYASHREE PRAKASH GAIKWAD	М	BSP	308
10	AMOL BHIMRAO KSHIRSAGAR	М	IND	107
11	Atmaram Ramkishan Suryawanshi	М	IND	95
12	Paul Martin Fernandes	М	IND	83
13	MADHUKAR SIDRAM RASTE	М	NCP	70
14	Sambhaji Balu Waghmare	М	IND	69
15	NILESH KASHINATH BANSODE	М	IND	68



# Over total votes polled in constituency

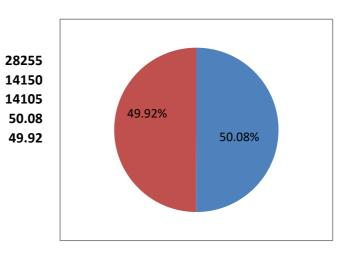
20.57 15.01 13.20 12.70 12.06 11.28 6.29 2.19 1.74 0.60 0.54 0.47 0.40 0.39 0.38

16	RIZWAN AKHTAR QURESHI	м	IUML	60	0.19
17	CHANDANKUMAR PREMCHAND BHATT	М	BSKP	52	0.17
18	Santosh Genu Dhotre	М	IND	48	0.15
19	MohdJahangir MohdYusuf Ansari	М	IND	42	0.13
20	Ganesh Dagduba Sable	М	BMP	37	0.12
21	AhmedParvez ImtiyazAhmed Idrisi	М	IND	27	0.09
22	SAUMITRASEN EKNATH DHIWAR	М	IND	12	0.04
23	NOTA	-		107	0.34

17706

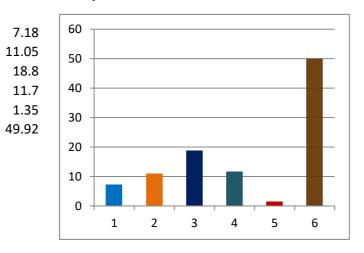
0.34 0.29 0.27 0.24 0.21 0.15 0.07 0.60

	2017 BMC ELECTION	
CONSTITUENCY 142 - M EAST WARD		
		TOTAL ELECTORS
VAISHALI NAVIN SHEWALE (Winner)	5312	VOTES POLLED
SUREKHA CHANDRAKANT ALDAR	3122	VOTES NOT POLLED
Winning Margin	2190	VOTING PERCENTAGE
		NON VOTING PERCENTAGE
Winning Margin as Percentage of		
Total Votes	7.75	
Winning Margin as Percentage of		
Votes Polled	15.48	



## Percentage of votes secured over total electors in the constituency

1	INC
2	BJP
3	SHS
4	OTHER PARTIES
5	IND + NOTA
6	NON VOTING %



(TOTAL ELECTORS

## Percentage of votes secured over total votes polled in the constituency

1 INC	14.34
2 BJP	22.06
3 SHS	37.54
4 OTHER PARTIES	23.39
5 IND + NOTA	2.67

% of votes secured

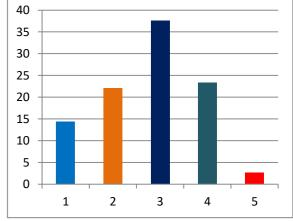
18.80 11.05 7.18 4.39 3.96

> 1.88 0.80 0.65 0.31 0.19 0.17 0.69

**Over total** electors in <u>constituency</u>

<u>SL NO</u>	CANDIDATE NAME	<u>SEX</u>	PARTY	<u>GENERAL</u>
1	VAISHALI NAVIN SHEWALE	F	SHS	5312
2	SUREKHA CHANDRAKANT ALDAR	F	BJP	3122
3	Neeta Vikas Tambe	F	INC	2029
4	sarika sanjay kamble	F	NCP	1241
5	Vaishali Suresh Khillare MEENAKSHI HARISHCHANDRA	F	MNS	1120
6	AJGAONKAR	F	BSP	530
7	Gitanjali Shankar Sathe	F	RPI(A)	227
8	sunita dinkar kamble	F	IND	183
9	MANISHA SHRIRANG JAGTAP	F	BBM	88
10	SUSHMITA NITISH VHATKAR	F	INC	54
11	Shobha Siddharth Suradkar	F	SHS	49
12	NOTA			195

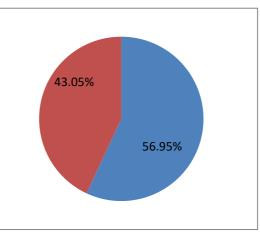
14150



<u>Over total</u> <u>votes polled in</u> constituency		
37.54		
22.06		
14.34		
8.77		
7.92		
3.75		
1.60		
1.29		
0.62		
0.38		
0.35		
1.38		

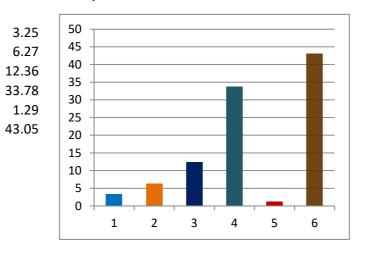
2017 BMC ELECTION		
CONSTITUENCY 143 - M EAST WARD		
		то
RUTUJA R. TARI (Winner)	4031	VO
AYESHA M. SAYYED	3882	VO
Winning Margin	149	VO
		NO
Winning Margin as Percentage of		
Total Votes	0.46	
Winning Margin as Percentage of		
Votes Polled	0.80	

	32621	ELECTORS	TOTAL
	18579	POLLED	VOTES
43.05	14042	OT POLLED	VOTES NO
	56.95	PERCENTAGE	VOTING
	43.05	ING PERCENTAGE	NON VOT



## Percentage of votes secured over total electors in the constituency

1 INC	
2 BJP	
3 SHS	
<b>4</b> OTHER PARTIES	
5 IND + NOTA	
6 NON VOTING %	



## Percentage of votes secured over total votes polled in the constituency

1 INC	5.7
2 BJP	11.01
3 SHS	21.7
4 OTHER PARTIES	59.3
5 IND + NOTA	2.29

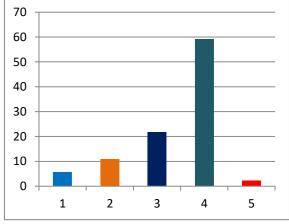
% of votes secured

12.36 11.90 8.75 8.01 6.27 3.25 2.56 2.04 0.52 0.52 0.78

<u>Over total</u> <u>electors in</u> <u>constituency</u>

(TOTAL	ELECTORS	
		v

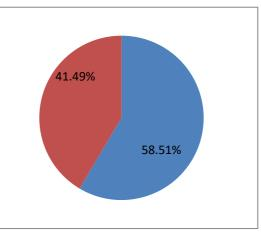
<u>SL NO</u>	CANDIDATE NAME	<u>SEX</u>	PARTY	<b>GENERAL</b>
1	Rutuja Rhadayanath Tari	F	SHS	4031
2	Ayesha MehmoodQadri Sayyed	F	AIMIM	3882
3	Chhaya Sumersingh Patil	F	MNS	2853
4	ILASBI PAIGAMBAR MUJAWAR	F	NCP	2613
5	PURVA PRADIP HARAM	F	BJP	2045
6	shilpa satish belamkar	F	INC	1059
7	SUSHMA MAHAVIR SONWANE	F	BSP	835
8	MANISHA PRABHAKAR PATIL	F	INC	665
9	DIPIKA SANDEEP AGRE	F	BSP	171
10	SANGITA SHRIPATI NARALE	F	IND	170
11	NOTA	-		255



Over tota	-	
<u>votes polled in</u>		
<u>constituency</u>		
	21.70	
	20.89	
	15.36	
	14.06	
	11.01	
	5.70	
	4.49	
	3.58	
	0.92	
	0.92	
	1.37	

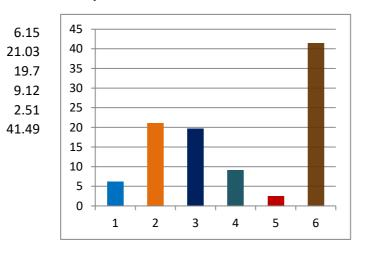
CONSTITUENCY 144 - M EAST WARD		
ANITA DINESH PANCHAL (Winner)	7764	
KAMINI RAHUL SHEWALE	7273	
Winning Margin	491	
Winning Margin as Percentage of		
Total Votes	1.33	
Winning Margin as Percentage of		
Votes Polled	2.27	

TOTAL	ELECTORS	36924	
VOTES	POLLED	21603	
VOTES N	OT POLLED	15321	
VOTING	PERCENTAGE	58.51	
NON VOT	TING PERCENTAGE	41.49	



## Percentage of votes secured over total electors in the constituency

1	INC
2	BJP
3	SHS
4	OTHER PARTIES
5	IND + NOTA
6	NON VOTING %



(TOTAL ELECTORS

# Percentage of votes secured over total votes polled in the constituency

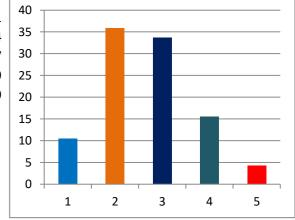
1 INC	10.51
2 BJP	35.94
3 SHS	33.67
4 OTHER PARTIES	15.59
5 IND + NOTA	4.29

% of votes secured

<u>SL NO</u>	CANDIDATE NAME	<u>SEX</u>	PARTY	GENERAL
1	Anita Dinesh Panchal	F	BJP	7764
2	KAMINI RAHUL SHEWALE	F	SHS	7273
3	Samiksha Santosh Vichare	F	INC	2271
4	RUPALI SACHIN DATE	F	NCP	1783
5	Rohini Ramesh Kadam	F	MNS	975
6	SANGITA VISHNU DHASAL	F	BBM	570
7	Rubina Sadik Shaikh	F	IND	228
8	Anjali Prasenjeet Mohite	F	IND	125
9	TARA VISHNU SHINDE	F	IND	50
10	Ashwini Mahendra Jadhav	F	RPI(A)	42
11	SHARMISHTHA MADHUKAR KODAG	F	IND	30
12	NOTA			492

Over total			
electors in			
<u>constituency</u>			
21.03			
19.70			
6.15			
4.83			
2.64			
1.54			
0.62			
0.34			
0.14			
0.11			
0.08			
1.33			

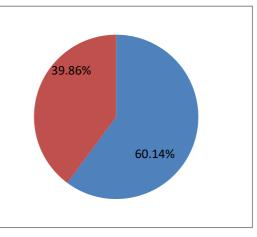
36924 <u>VOTES SECURED</u>



	<u>Over total</u> <u>votes polled in</u> <u>constituency</u>
3	35.94
)	33.67
5	10.51
3	8.25
1	4.51
1	2.64
2	1.06
1	0.58
1	0.23
L	0.19
3	0.14
3	2.28

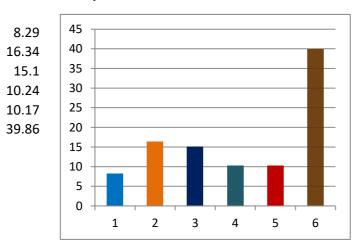
CONSTITUENCY 145 - M EAST WARD		
SHAHNAWAZ S. SHAIKH (Winner)	6123	
NIMISH J. BHOSALE	5659	
Winning Margin	464	
Winning Margin as Percentage of Total Votes Winning Margin as Percentage of Votes Polled	1.24 2.06	

TOTAL	ELECTORS	37480
VOTES	POLLED	22539
VOTES NO	OT POLLED	14941
VOTING	PERCENTAGE	60.14
NON VOT	ING PERCENTAGE	39.86



## Percentage of votes secured over total electors in the constituency

1	INC
2	AIMIM
3	SHS
4	OTHER PARTIES
5	IND + NOTA
6	NON VOTING %



## Percentage of votes secured over total votes polled in the constituency

1 INC	13.78	
2 AIMIM	27.17	
3 SHS	25.11	
4 OTHER PARTIES	17.02	
5 IND + NOTA	16.92	

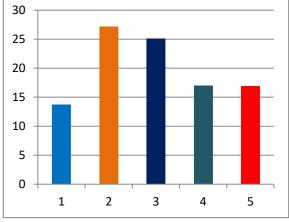
% of votes secured

**Over total** 

(TOTAL ELECTORS

37480 VOTES SECURED

electors in SL NO CANDIDATE NAME PARTY <u>SEX</u> GENERAL <u>constituency</u> SHAHNAWAZ SARFARAZHUSSAIN SHAIKH 1 Μ AIMIM 6123 16.34 5659 2 Nimish Janardan Bhosale Μ SHS 15.10 3107 3 MAJEET MOHAMMEDHANIF SHAIKH Μ INC 8.29 Sirajuddin Salahuddin Khan 2192 4 Μ NCP 5.85 1941 5 Shabir Siddique Khan Μ IND 5.18 MOHAMMEDFAROOQUE ABDULRAZAK SHAIKH IND 1351 6 3.60 Μ 1048 7 Pankaj Mohanlal Surana BJP Μ 2.80 456 AIADMK 8 Murugan Shankar Thevar Μ 1.22 125 9 MANJU BHOLESHANKAR KUMARE Μ IND 0.33 103 10 FARAZAHMAD NISAR KHAN Μ IND 0.27 11 GANESH BHAGOJI PATIL 97 0.26 Μ MNS 89 12 IMRANAZAD DAWOOD SANJAR IND 0.24 Μ



Over total
votes polled in
<u>constituency</u>

27.17
25.11
13.78
9.73
8.61
5.99
4.65
2.02
0.55
0.46
0.43
0.39

13 PRATIK KAMLAKAR PENDHARI	
-----------------------------	--

14 NOTA

Μ

BSKP

0.11 0.55

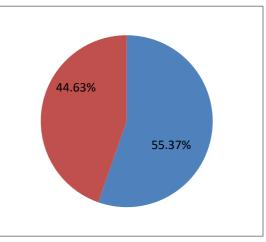
22539

43 205

0.19 0.91

	2017 BMC ELECTION
CONSTITUENCY 146 - M EAST WARD	
	0.000
SAMRIDDHI GANESH KATE (Winner)	8622
NILESH PRAKASH BHOSLE	5071
Winning Margin	3551
Winning Margin as Percentage of	
Total Votes	8.82
Winning Margin as Percentage of	
Votes Polled	15.93

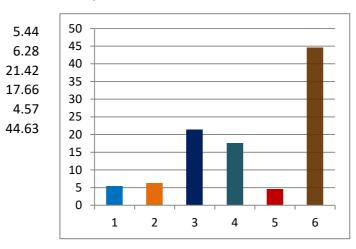
TOTAL	ELECTORS	40250
VOTES	POLLED	22285
VOTES NO	DT POLLED	17965
VOTING	PERCENTAGE	55.37
NON VOT	ING PERCENTAGE	44.63



## Percentage of votes secured over total electors in the constituency

1	INC	
2	RPI(A)	
3	SHS	
4	OTHER PARTIES	
5	IND + NOTA	

6 NON VOTING %



## Percentage of votes secured over total votes polled in the constituency

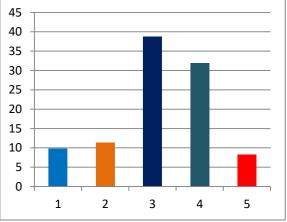
1 INC	9.83
2 RPI(A)	11.33
3 SHS	38.69
4 OTHER PARTIES	31.89
5 IND + NOTA	8.26

% of votes secured

**Over total** 

(TOTAL	ELECTORS	
		V

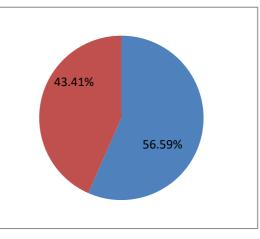
					electors in
<u>SL NO</u>	CANDIDATE NAME	<u>SEX</u>	PARTY	GENERAL	<u>constituency</u>
1	SAMRIDDHI GANESH KATE	F	SHS	8622	21.42
2	Nilesh Prakash Bhosle	М	NCP	5071	12.60
3	ANITA JITESH KATKAR	F	RPI(A)	2526	6.28
4	SHANKAR SOPAN DHOBLE	М	INC	2191	5.44
5	SHASHANK RUPA KAMBLE	М	BSP	753	1.87
6	RAJESH BABURAO PURBHE	М	MNS	745	1.85
7	BHAUSAHEB RANGNATH VARTHE	М	IND	623	1.55
8	REKHA DINESH GAIKWAD	F	IND	295	0.73
9	SHANTILAL HIRAJI KHADE	М	SP	208	0.52
10	NEETA SANDEEP WAKADE	F	BJP	197	0.49
11	SAKHUBAI KASHINATH JAGTAP	F	IND	83	0.21
12	MAHENDRA TULSHIRAM BHINGARDIVE	М	BSP	80	0.20
13	RAVINDRA NIVRUTTI SAPUTRE	М	IND	61	0.15
14	RAMESH SHANKAR SONAVANE	М	PWP	54	0.13
15	NOTA			776	1.93



Over total				
votes polle	ed in			
constituen				
	38.69			
	22.76			
	11.33			
	9.83			
	3.38			
	3.34			
	2.80			
	1.32			
	0.93			
	0.88			
	0.37			
	0.36			
	0.27			
	0.24			
	3.48			

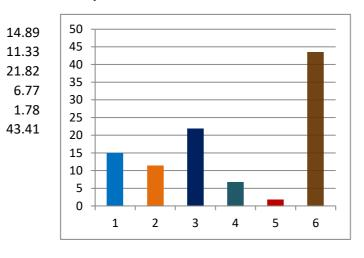
CONSTITUENCY 147 - M EAST WARD		
ANJALI SANJAY NAIK (Winner)	7565	
SEEMA RAJENDRA MAHULKAR	5163	
Winning Margin	2402	
Winning Margin as Percentage of		
Total Votes	6.93	
Winning Margin as Percentage of		
Votes Polled	12.24	

TOTAL	ELECTORS	34666	
VOTES	POLLED	19618	
VOTES NO	OT POLLED	15048	43.41%
VOTING	PERCENTAGE	56.59	
NON VOT	ING PERCENTAGE	43.41	



## Percentage of votes secured over total electors in the constituency

1	INC
2	RPI(A)
3	SHS
4	OTHER PARTIES
5	IND + NOTA
6	NON VOTING %



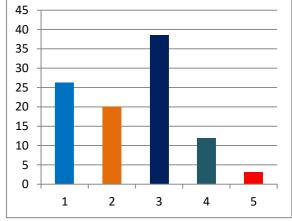
## Percentage of votes secured over total votes polled in the constituency

1 INC	26.32
2 RPI (A)	20.02
3 SHS	38.56
4 OTHER PARTIES	11.98
5 IND + NOTA	3.12

% of votes secured

			(TOTAL	ELECTORS	34666	
					VOTES SECURED	
						<u>Over total</u> <u>electors in</u> <u>constituency</u>
<u>SL NO</u>	CANDIDATE NAME	<u>SEX</u>	PARTY	GENERA	<u>.L</u>	
1	Anjali Sanjay Naik	F	SHS	75	65	21.82
2	Seema Rajendra Mahulkar	F	INC	51	.63	14.89
3	MANISHA SANTOSH CHEMATE	F	RPI(A)	39	927	11.33
4	Jinat Aziz Qureshi	F	NCP	15	504	4.34
5	AARTI SURESH THOMBARE	F	MNS	4	162	1.33
6	SHRUTIKA BAPURAO CHOUGULE	F	BSP	2	260	0.75
7	SUNITA PARSHURAM RAUT	F	IND	1	.39	0.40
8	RAJANI DEEPAK SHINDE	F	NCP	1	.23	0.35
9	NOTA	_		4	175	1.37

19618



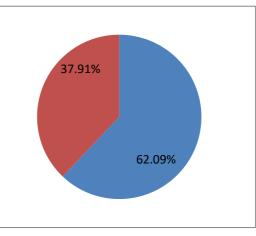
## Over total votes polled in constituency

38.56	
26.32	
20.02	
7.67	
2.35	
1.33	
0.71	
0.63	
2.42	

CONSTITUENCY 148 - M EAST WARD		
NIDHI PRAMOD SHINDE (Winner)	4485	
RUKMINI VITHAL KHARATMOL	3256	
Winning Margin	1229	
Winning Margin as Percentage of		
Total Votes	4.91	
Winning Margin as Percentage of		
Votes Polled	7.92	

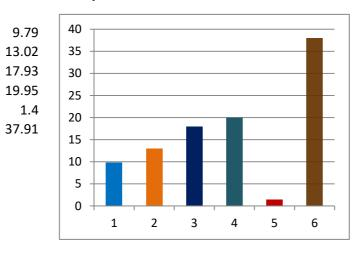
TOTAL	ELECTORS	25009
VOTES	POLLED	15527
VOTES N	OT POLLED	9482
VOTING	PERCENTAGE	62.09
NON VOT	TING PERCENTAGE	37.91

25009 VOTES SECURED



## Percentage of votes secured over total electors in the constituency

1 INC	
2 BJP	
3 SHS	
4 OTHER PARTIES	
5 IND + NOTA	
6 NON VOTING %	



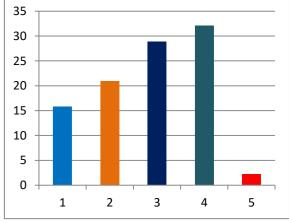
(TOTAL ELECTORS

## Percentage of votes secured over total votes polled in the constituency

15.77
20.97
28.89
32.15
2.22

% of votes secured

					Over total
					electors in
<u>SL NO</u>	CANDIDATE NAME	<u>SEX</u>	PARTY	GENERAL	<u>constituency</u>
1	Nidhi Pramod Shinde	F	SHS	4485	17.93
2	RUKMINI VITHAL KHARATMOL	F	BJP	3256	13.02
3	PRANITA BALASAHEB RATHOD	F	INC	2448	9.79
4	Rekha Madhukar Shirsat	F	NCP	1716	6.86
5	USHA ANIL KAMBLE	F	INC	1333	5.33
6	SHOBHA ASHOK SHANBHAG	F	MNS	1009	4.03
7	RAJRANI BRIJESH SHARMA	F	SP	502	2.01
8	SNEHLATA RANJAN NIKALE	F	BSP	250	1.00
9	SUREKHA BHIMRAO KSHIRSAGAR	F	BSKP	71	0.28
10	VIMAL KAILASH SONAVANE	F	IND	64	0.26
11	SUNITA GANESH KAMBLE	F	BRSP	61	0.24
12	PRAMILADEVI ASHOK JAISWAL	F	IND	54	0.22
13	VAISHALI MILIND JAGTAP	F	RPI(A)	49	0.20
14	pranjali prakash jadhav	F	IND	29	0.12
15	NOTA			200	0.80
				15527	



**Over total** votes polled in <u>constituency</u> 28.89 20.97 15.77 11.05 8.59 6.50 3.23 1.61 0.46 0.41 0.39 0.35 0.32 0.19 1.29